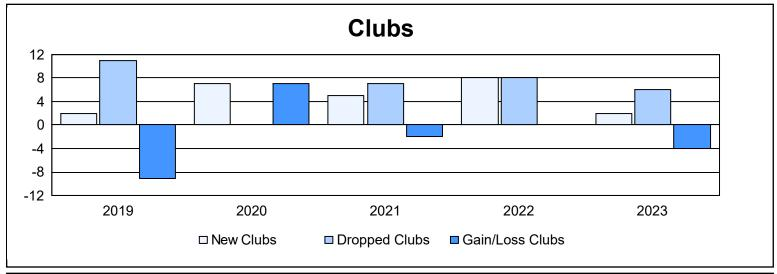
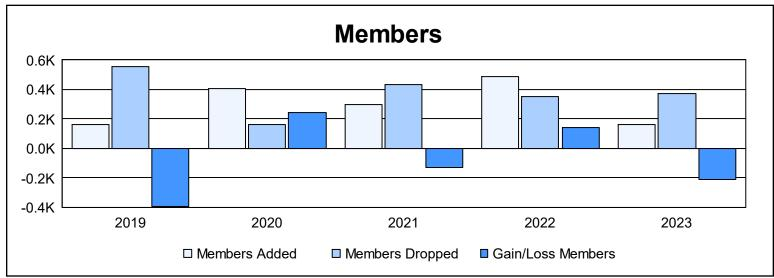
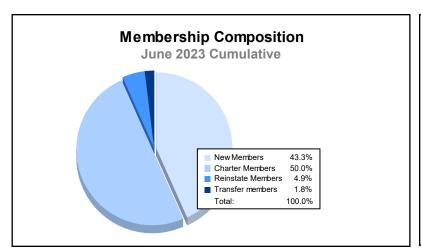
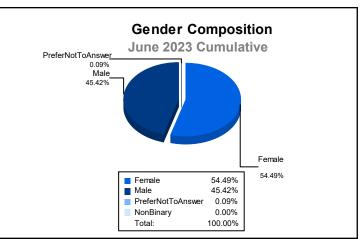
District 301 B1 As of June 2023 Cumulative

Year	New Clubs	Dropped Clubs	Gain/ Loss Clubs	New Members	Charter Members	Reinstate Members	Transfer Members	Total Member Added	Total Members Dropped	Gain/ Loss Members
2018-2019	2	11	-9	67	62	34	0	163	556	-393
2019-2020	7	0	7	180	190	33	2	405	161	244
2020-2021	5	7	-2	142	106	51	1	300	433	-133
2021-2022	8	8	0	262	199	27	1	489	349	140
2022-2023	2	6	-4	71	82	8	3	164	375	-211
Average	5	6	-2	144	128	31	1	304	375	-71









MBR0065 Page 2 of 2 1/12/2024 9:43:02AM